Al Rajhi Growth Fund

Month Ending September 2024

الراجحى المالية Al Rajhi Capital

OBJECTIVE

Achieve long term capital appreciation commensurate with the stated risk level, by investing in select Shariah complaint Equity Funds, Money Market Funds, Fixed Income Funds and REIT funds.

PERFORMANCE (TABLE)

Track Record	1 Year	3 Years	5 Years	10 Years	Since Inception
Positive Performance (Months)	9.00	23.00	43.00	76.00	196.00
Outperformance Against Benchmark (Months)	7.00	20.00	34.00	59.00	150.00
Short-term Return (%)	1 Month	3 Months	6 Months	QTD	YTD
Fund	0.25	6.94	9.50	6.94	19.77
Benchmark	1.35	4.33	5.00	4.33	9.28
Calendar Returns (%)	2019	2020	2021	2022	2023
Fund	13.68	12.13	22.20	-6.61	23.35
Benchmark	13.67	12.54	16.66	-7.75	16.35
Cumulative Returns (%)	1 Year	3 Years	5 Years	10 Years	Since Inception
Fund	31.92	40.23	97.70	94.00	450.68
Benchmark	16.94	19.91	60.62	85.69	291.79
Annualized Returns (%p.a.)	1 Year	3 Years	5 Years	10 Years	Since Inception
Fund	31.92	11.93	14.60	6.85	6.83
Benchmark	16.94	6.24	9.94	6.38	5.43

FEATURES

Fund Type Open Ended Fund of Fund

Fund Domicile

Risk Level

Inception Date

Inception Price

Fund Currency

Benchmark

Subscription Fee

Management Fee

Saudi Arabia

moderate

November 1998

SAR 3.75 Per Unit

Saudi Riyal

Composite Index

July 100%

Nil

Management Fee Nil
Performance Fee Nil
Minimum Subscription SAR 10
Minimum Additional Subscription SAR 1
Minimum Redemption SAR 10

Valuation Frequency & Days

Cut-Off Time & Day

Announcement & Payment Day

Trade Execution

Daily - Sunday to Thursday

Before 2 PM - Prior to Dealing Day

Following the Dealing Day

T + 2 (Third Business Day)

Fund Manager Al Rajhi Capital

Custodian AlBilad Investment Company clientservices@albilad-capital.com

LATEST AWARDS AND RANKINGS (AS AT 30 September 2024)







DISCLAIMER

Al Rajhi Capital is an Authorized Person under the APR with license number37-07068 granted by the CMA. Past performance is neither an indication nor a guarantee of future returns. The value of units and income from them can go up or down; investors may receive less than what they have originally invested. Additionally, fees charged on funds and currency exchange rates may have additional adverse effects. Investors should consider their individual and financial situation prior to entering into a specific product/fund and should seek advice from investment and legal professionals. Detailed and specific information related to the product is provided in the terms and conditions applicable to the fund which should be read and understood prior to entering into it.

PRICE INFORMATION (End of September 2024)

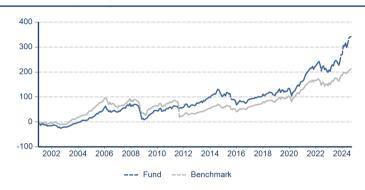
 Net Asset Value Per Unit
 SAR
 20.6505
 ▲

 Change (MoM)
 SAR
 0.0515
 0.25 %

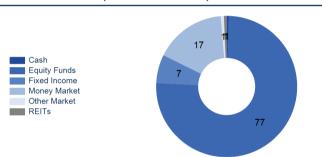
 Total Fund Units
 233,852,885

Total Net Assets SAR 4,829,179,011.43

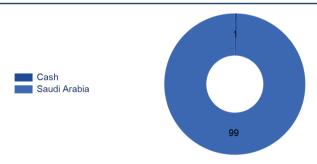
PERFORMANCE (CHART)



SECTOR BREAKDOWN (%TOTAL NET ASSETS)



GEOGRAPHICAL BREAKDOWN (%Total Net Assets)



STASTICAL ANALYSIS

Performance (Annualized)	1 Year	3 Years	5 Years	10 Years	Since Inception
Excess Returns (%)	14.98	5.69	4.66	13.53	1.40
Alpha (%)	5.05	4.51	3.12	-0.69	3.05
Risk (Annualized)	1 Year	3 Years	5 Years	10 Years	Since Inception
Maximum Drawdown (%)	-4.26	-12.65	-12.73	-26.14	-37.05
Standard Deviation (%)	13.44	12.52	11.96	11.44	11.37
Downside Risk (SSD) (%)	9.25	8.90	8.96	8.59	8.84
MARKET SENSITIVITY (Annualized)	1 Year	3 Years	5 Years	10 Years	Since Inception
Beta	1.50	1.19	1.14	1.21	0.71
REWARD TO RISK (Annualized)	1 Year	3 Years	5 Years	10 Years	Since Inception
Sharpe Ratio	2.15	0.96	1.20	0.64	0.64
Information Ratio	1.42	0.83	0.81	0.15	0.15
Tracking Error	9.53	6.85	5.56	4.65	8.61

CONTACT DETAILS

Al Rajhi Capital Head Office, King Fahad Road, P. O. Box 5561, Riyadh 11432, Kingdom of Saudi Arabia.

Kingdom of Saudi Arabia. Tel.: 920005856

Email: customerservice@alrajhi-capital.com URL: www.alrajhi-capital.com

